

SPIDER

ST.1033.SP





Find A Dealer Online At www.mwe-na.com



SPIDER ST.1033.SP

Premium Edition





The Spider sliding door system is the flagship product of the MWE "Premium Edition" product line. All parts of this unique design are milled of solid stainless steel, then hand polished. All accessories for the Spider have been specificly designed to mimic and compliment this unique "spoke-like" design.

Technical Details:

Download technical drawings and generate quick/easy specifications online using














Overview

- + Suitable for wood or glass
- + Available with door leaf synchronization
- + Available with Soft-Stop
- + Carries door leaf up to 452 lbs. per 2 wheels

View the full MWE product line at www.mwe-na.com

Technical Highlights











SLIDING RAILS ARE MADE OF SOLID STAINLESS STEEL

- + Very quite movement and zero resistance while sliding
- + High load capacity of the entire system











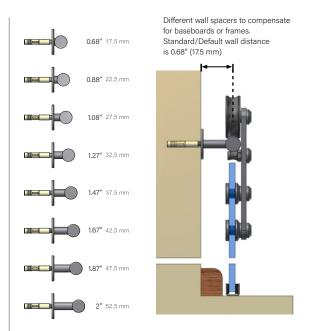




+/- 1/4" height adjustment possible after installation



With Angle Adjustment





Find A Dealer Online At www.mwe-na.com











Find A Dealer Online At www.mwe-na.com



Custom Finish Options Available





